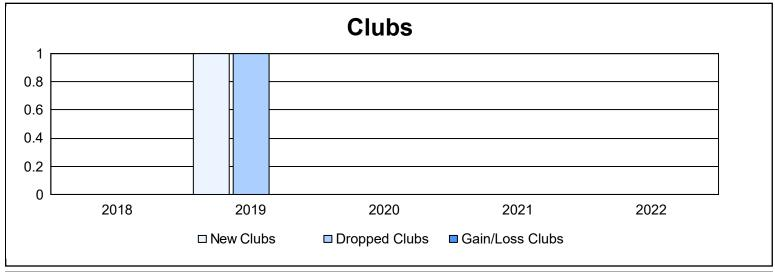
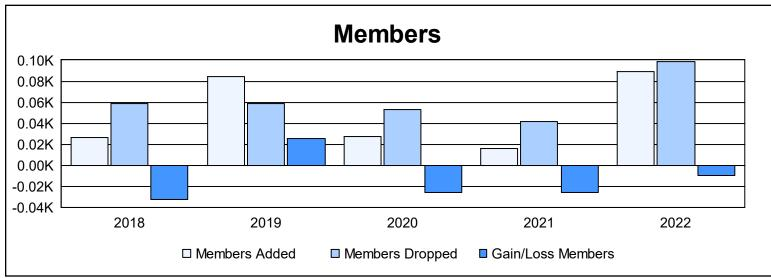
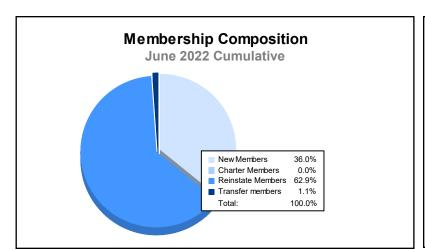
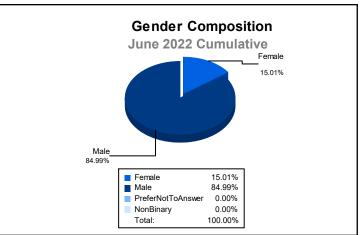
District 113 As of June 2022 Cumulative

Year	New Clubs	Dropped Clubs	Gain/ Loss Clubs	New Members	Charter Members	Reinstate Members	Transfer Members	Total Member Added	Total Members Dropped	Gain/ Loss Members
2017-2018	0	0	0	25	0	0	1	26	59	-33
2018-2019	1	1	0	58	25	1	0	84	59	25
2019-2020	0	0	0	26	0	1	0	27	53	-26
2020-2021	0	0	0	15	0	1	0	16	42	-26
2021-2022	0	0	0	32	0	56	1	89	99	-10
Average	0	0	0	31	5	12	0	48	62	-14









MBR0065 Page 2 of 2 8/10/2022 3:05:13PM